Special Education Graduation



Information on how students with disabilities are ending their special education and related services are collected for all students ages 14-21. The most positive exit reason is because a student graduated and met regular state graduation requirements.

Why is this important? Studies show when compared to non-graduates, youth who achieve a high school diploma are more ready for college, career, and life after high school.

Old Calculation

5-year Adjusted Cohort Graduation Rate

Students who graduated with regular requirements within 5 years (numerator)

Students who entered HS at the same time, i.e., freshman year (denominator)

New Calculation

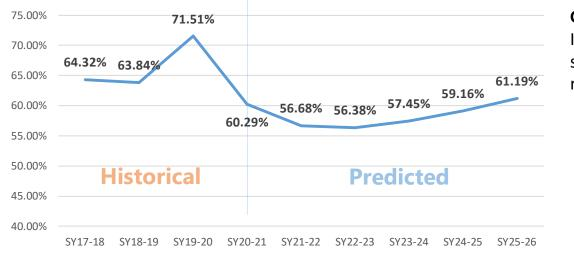
% Exiting by Meeting Regular Graduation **Requirements**

Students exiting with regular graduation requirements (numerator)

Students exiting special education (denominator)

- Graduated with Regular Requirements Completed Met Adapted Requirements
- Reached Maximum Age
- Dropped Out

Idaho's Historical and Predicted Data



Goal:

Increase the percentage of student graduating with regular requirements.

System Challenges

COVID-19 related	Staffing Loss	Changes in learning location
learning loss	Increased Stress	Trauma

System Supports

Innovation Training Collaboration

Creative Problem-solving


How are the data used?

Districts or charters that are well below state targets for graduation may receive prioritization for additional or targeted supports including:

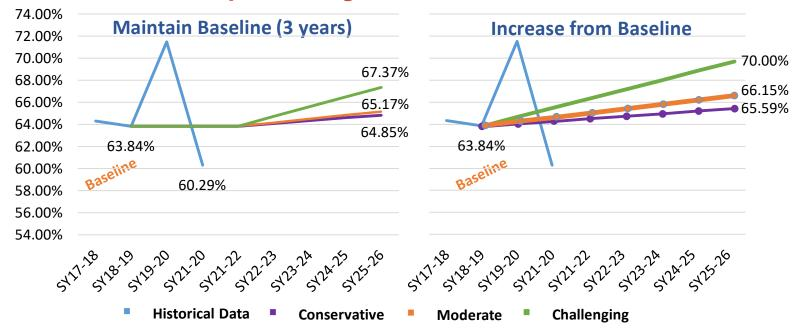
- Funding
- Training;
- Professional development;
- Improvement planning.

How does growth affect exit?

Idaho has been growing rapidly increasing the special education population and the number of exiters. On average Idaho has increased by more than **100 exiters** every year. **2025-2026**



Historical Data and Optional Targets



Lasting impacts of COVID-19 on student outcomes are unknown. Should Idaho maintain targets near baseline?

Conservative Target: Estimated 471-488 more graduates from baseline year*

Moderate Target: Estimated 491-502 more graduates from baseline year*

Challenging Target: Estimated 531-593 more graduates from baseline year*

Note: The target for the final reporting year must show improvement over baseline.