







 Our objective today is to show you how the PSAT/NMSQT exam is scored and where to find information about student, school and district score results.







#### Benefits of the SAT® Suite

























#### Key Features of the PSAT™-Related Assessments



Words in Context



Analysis in Science and in History/Social Studies



Command of Evidence



U.S. Founding Documents and the Great Global Conversation



Math that Matters Most



No Penalty for Guessing



Problems Grounded in Real-world Contexts







#### PSAT/NMSQT® and PSAT 10™ Scores

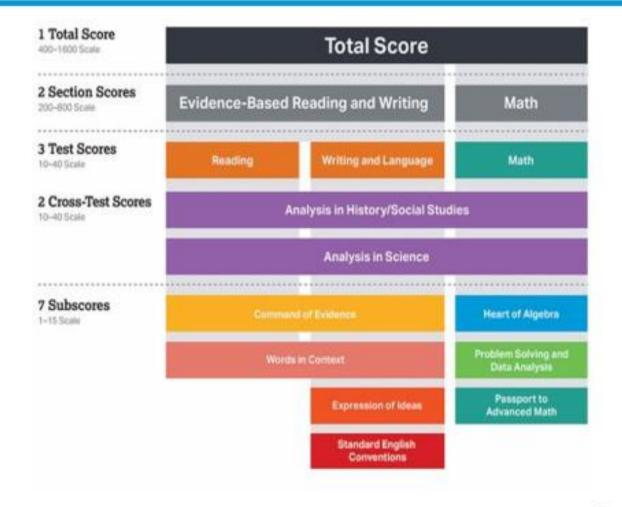








#### SAT® Scores





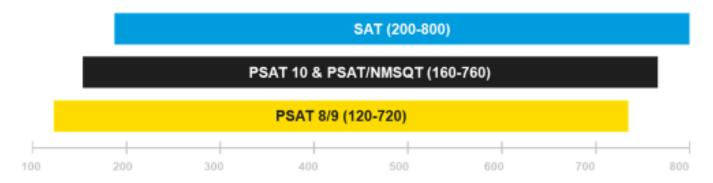
**†** CollegeBoard



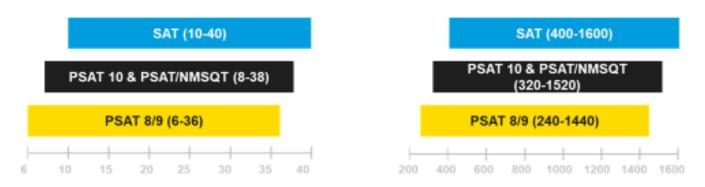


#### Monitor Progress Over Time

Section Scores are placed on a vertical scale.



The same concept holds true for the Test, Cross-Test Scores and Total Score.







## Benchmarks







Supporting Schools and Students to Achieve





# Students and educators can track progress toward college readiness from year to year.

# Use Benchmarks to Enhance College Readiness

Gauge college readiness





Identify strengths and weaknesses

Strengthen academic programs











#### SAT® College and Career Readiness Benchmarks

- >75% likelihood of earning at least a C in a first-semester, credit-bearing college course in a related subject
- Set at section level
- ➤ Grade-level benchmarks are based on expected student growth toward the SAT Benchmarks:

	Grade 8	Grade 9	Grade 10	Grade 11	SAT	
Section Level	390	410	430	460	480	ERW
	430	450	480	510	530	MATH





#### **SAT® Suite Student Resources**



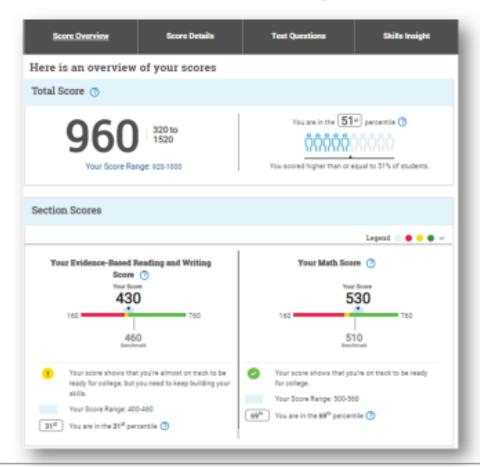


Supporting Schools and Students to Achieve





#### Student Score Report



#### Students can use the information in the online score reports to:

- Pinpoint areas of academic strengths and weaknesses;
- Review Skills Insight<sup>™</sup> to get targeted suggestions for improving performance;
- Identify test questions\* and answer explanations\* in areas of difficulty to clarify errors in understanding and answer selection;
- Link their College Board account with Official SAT Practice on Khan Academy.

\*PSAT-related assessments only










# Using Skills Insight™ for the SAT Suite



- Demonstrates how the SAT Suite of Assessments is linked to the knowledge and skills taught in the classroom.
- See the academic skills typically mastered at each score band and develop strategies for improvement.
  - Use the Scores by Institution and/or the Scores by Demographic reports find the percent of students in each score band.
- Provides actionable suggestions for improving skills that help students gain additional practice.

For more information visit:

https://collegereadiness.collegeboard.org/pdf/skillsinsight-sat-suite.pdf





## SAT® Suite Educator Resources





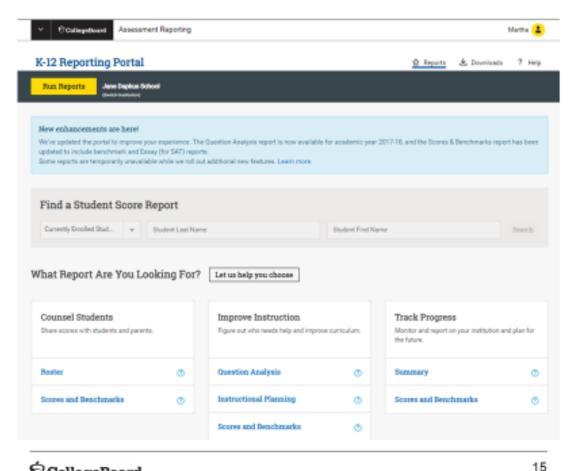


Supporting Schools and Students to Achieve





#### K-12 Score Reporting Portal



- A homepage for all users State,
   District, and School Users assigned at least one of the reporting roles
- Quick search for districts, schools, or students (user specific)
- All reports provided on the homepage
  - · Grouped by task
  - · Report descriptions provided
- Quick and Guided report selection
- Report history to allow users to quickly re-run a report

https://k12reports.collegeboard.org/login# reports









#### Select the Report for the Task at Hand

#### **Counsel Students**

Share scores with students and parents

**Roster Reports** 

Scores and Benchmarks

#### Inform Instruction

Figure out who needs help and improve curriculum

Instructional Planning

**Question Analysis** 

Scores and Benchmarks

#### Track Progress

Monitor and report on your institution and plan for the future

Summary

**Demographic Reports** 

**Growth Reports** 



### Thank you





Stephen McCue
Director, State and District Partnerships
College Board
408-828-7410
smccue@collegeboard.org

