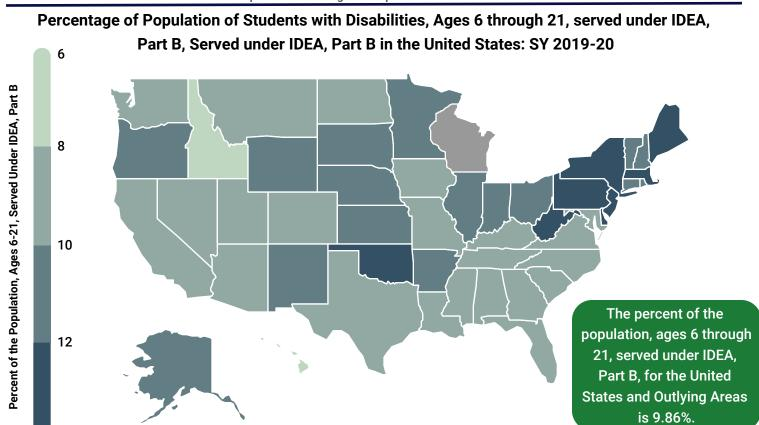
OSEP Fast Facts: School aged children 5 (in kindergarten) through 21 Served under Part B, of the IDEA

The Individuals with Disabilities Education Act (IDEA) Part B formula grant programs assist states in providing a free appropriate public education in the least restrictive environment for school aged children with disabilities.

The SY 2019-20 was the transition year for reporting 5-year-olds in Kindergarten in FS002 - Children with Disabilities (IDEA) School Age. States/entities had the option to report children that are 5 years old in the reporting categories "Age 5 (School Age)" and "Age 5 (Early Childhood)". The permanent change takes place in SY 2020-21.



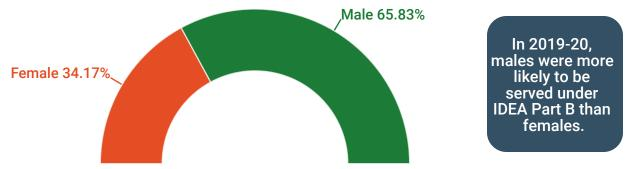
Source: U.S. Department of Education, EDFacts Data Warehouse (EDW): "IDEA Part B Child Count and Educational Environments

Collection," 2019-20. https://www2.ed.gov/programs/osepidea/618-data/state-level-data-files/part-b-data/child-count-and-educational-environments/bchildcountandedenvironments2019-20.csv. All data for Wisconsin were suppressed due to data quality concerns.

U.S. Bureau of the Census. "2019 State Population Estimates by Age, Sex, Race, and Hispanic Origin". Data accessed July 2020 from http://www.census.gov/popest.

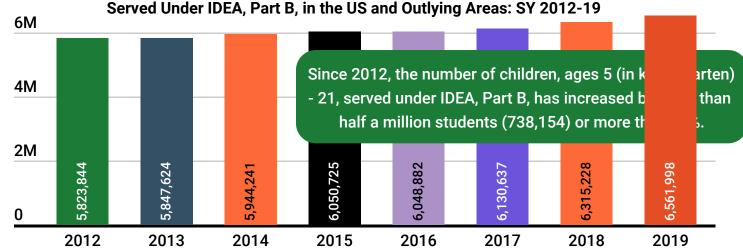
14

Percent of Students with Disabilities, Ages 5 (in kindergarten) through 21, by Gender, Served Under IDEA, Part B, in the US, Outlying Areas, and Freely Associated States: SY 2019-20

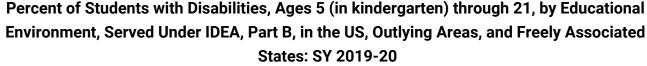


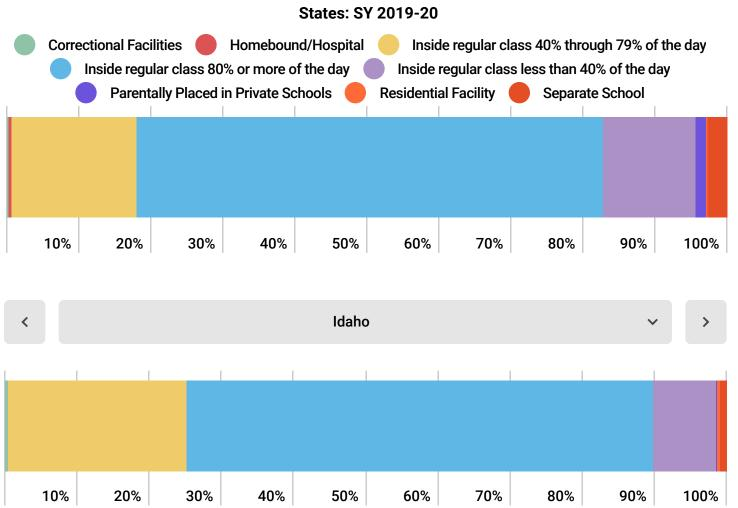
Source: U.S. Department of Education, EDFacts Data Warehouse (EDW): "IDEA Part B Child Count and Educational Environments Collection," 2019-20. https://www2.ed.gov/programs/osepidea/618-data/state-level-data-files/part-b-data/child-count-and-educational-environments/bchildcountandedenvironments2019-20.csv.

Number of Children with Disabilities, Ages 6 through 21 and 5 (in kindergarten) through 21,



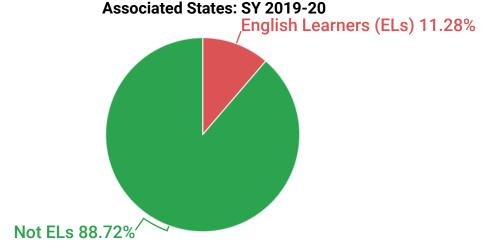
Source: U.S. Department of Education, EDFacts Data Warehouse (EDW): "IDEA Part B Child Count and Educational Environments Collection," 2012-19. http://go.usa.gov/xdp4T. Data from 2012-2018 includes aged 6-21 and 2019 includes aged 5 (in kindergarten)-21. SY 2019-20 was the transition year for reporting 5-year-olds in Kindergarten in FS002 - Children with Disabilities (IDEA) School Age. States/ entities had the option to report children that are 5 years old in the reporting categories "Age 5 (School Age)" and "Age 5 (Early Childhood)". The permanent change takes place in SY 2020-21.





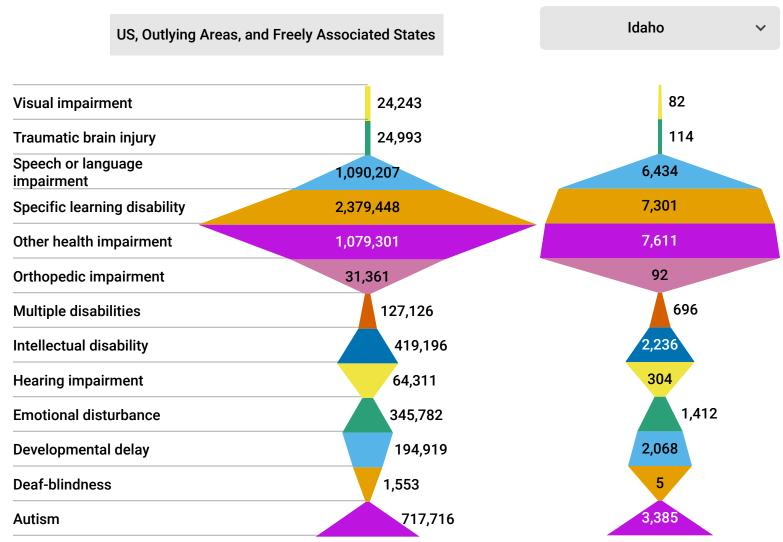
Source: U.S. Department of Education, EDFacts Data Warehouse (EDW): "IDEA Part B Child Count and Educational Environments Collection," 2019-20. https://www2.ed.gov/programs/osepidea/618-data/state-level-data-files/part-b-data/child-count-and-educational-environments/bchildcountandedenvironments2019-20.csv.

Percentage of Students with Disabilities, Ages 5 (in kindergarten) through 21, by English Language Proficiency, Served Under IDEA, Part B, in the US, Outlying Areas, and Freely



Source: U.S. Department of Education, EDFacts Data Warehouse (EDW): "IDEA Part B Child Count and Educational Environments Collection," 2019-20. https://www2.ed.gov/programs/osepidea/618-data/state-level-data-files/part-b-data/child-count-and-educational-environments/bchildcountandedenvironments2019-20.csv

Number of Students with Disabilities, Ages 5 (in kindergarten)-21, by Disability Category, Served Under IDEA, Part B, in the US, Outlying Areas, and Freely Associated States: SY 2019-20



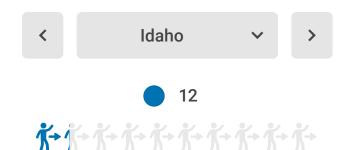
Source: U.S. Department of Education, EDFacts Data Warehouse (EDW): "IDEA Part B Child Count and Educational Environments Collection," 2019-20. https://www2.ed.gov/programs/osepidea/618-data/state-level-data-files/part-b-data/child-count-and-educational-environments/bchildcountandedenvironments2019-20.csv All data for Wisconsin were suppressed due to data quality concerns. Data for lowal was not available.

Total Disciplinary Removals Per 100 Children or Students with Disabilities, Ages 3 through 21, Served Under IDEA, Part B, in the US, Outlying Areas, and Freely Associated States: SY 2018-19



29

Number of disciplinary removals per 100 students with disabilities in the US, Outlying Areas, and Freely Associated States





2,138,492

Total Disciplinary Removals in the US, Outlying Areas, and Freely Associated States

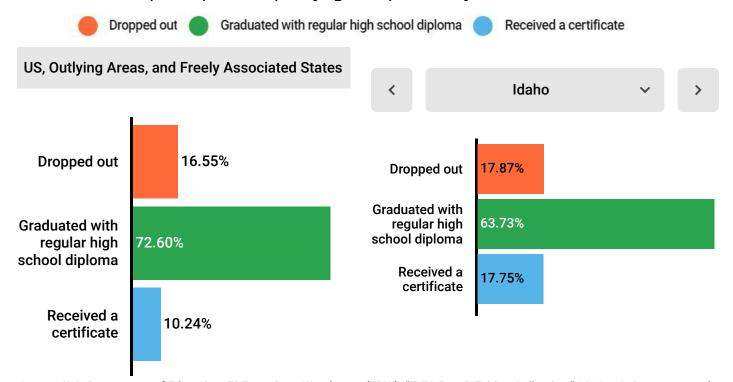
Number of disciplinary removals per 100 students with disabilities by State/ entity

A disciplinary removal is defined as any instance in which a child with a disability is removed from his/her educational placement for disciplinary purposes, including in-school suspension, out-of-school suspension, expulsion, removal by school personnel to an interim alternative educational setting for drug or weapon offenses or serious bodily injury, and removal by hearing officer for likely injury to the child or others.

Source: U.S. Department of Education, EDFacts Data Warehouse (EDW): "IDEA Part B Discipline Collection," 2018-19. https://www2.ed.gov/programs/osepidea/618-data/state-level-data-files/part-b-data/discipline/bdiscipline2018-19.csv. Children and students reported in these categories may be subject to multiple disciplinary removals.

U.S. Department of Education, EDFacts Data Warehouse (EDW): "IDEA Part B Child Count and Educational Environments Collection," 2019-20. https://www2.ed.gov/programs/osepidea/618-data/state-level-data-files/part-b-data/child-count-and-educational-environments/bchildcountandedenvironments2019-20.csv. Data for Wisconsin was excluded and data for the lowa was not available.

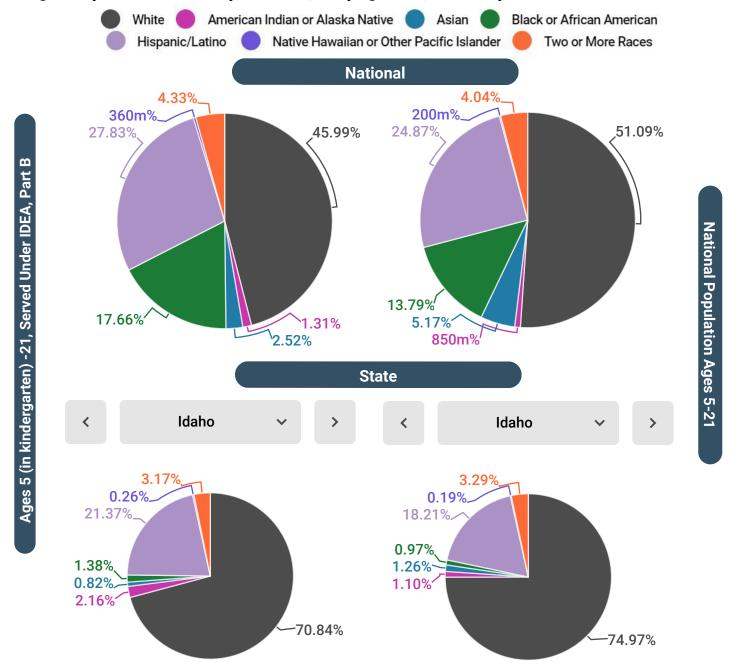
Percentage of Students with Disabilities Exiting School, Ages 14 through 21, By Basis of Exit, Served Under IDEA, Part B, in the US, Outlying Areas, and Freely Associated States: SY 2018-19



Source: U.S. Department of Education, EDFacts Data Warehouse (EDW): "IDEA Part B Exiting Collection," 2018–19. Data extracted from: https://www2.ed.gov/programs/osepidea/618-data/state-level-data-files/part-b-data/exiting/bexiting2018-19.csv.

Percentages do not equal 100% due to not including the counts of children who died, graduated with an alternate diploma, or reached maximum age. Data for Louisiana were suppressed due to data quality concerns. Some categories of exit were suppressed due to small cell sizes.

Percentage of Students with Disabilities and Percentage of the Population, Ages 5 (in kindergarten) through 21 by Race and Ethnicity, in the US, Outlying Areas, and Freely Associated States: SY 2019-20



Source: U.S. Department of Education, EDFacts Data Warehouse (EDW): "IDEA Part B Child Count and Educational Environments Collection,"

2019-20. https://www2.ed.gov/programs/osepidea/618-data/state-level-data-files/part-b-data/child-count-and-educational-environments/bchildcountandedenvironments2019-20.csv All data for Wisconsin were suppressed due to data quality concerns.

U.S. Department of Commerce, U.S. Census Bureau. Intercensal Estimates of the Resident Population by Single Year of Age and Sex for States and the United States: April 1, 2010 to July 1, 2018, 2009–18. The State pie chart for population does not include the Bureau of Indian Education (BIE); Puerto Rico (PR); the outlying areas of American Samoa, Guam, the Northern Mariana Islands, and the Virgin Islands; and the three freely associated states of the Federated States of Micronesia, the Republic of Palau, and the Republic of the Marshall Islands.

Percentages may not equal 100% due to rounding and/or data being suppressed.

May 2021



https://www2.ed.gov/about/offices/list/osers/index.html
https://sites.ed.gov/idea/ https://osepideasthatwork.org/
https://www2.ed.gov/programs/osepidea/618-data/state-level-data-files/index.html

