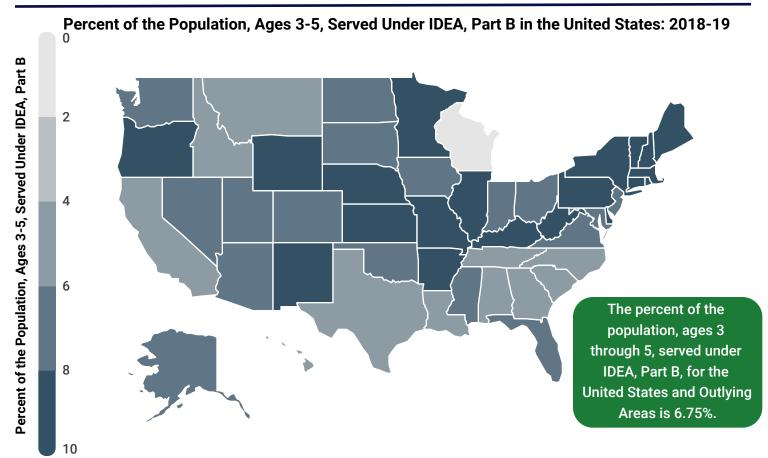
OSEP Fast Facts: Children 3 through 5 Served under Part B, Section 619 of the IDEA

The IDEA Part B provisions and requirements apply to children with disabilities ages three through twenty-one who are served under their state's Part B system, consistent with each state's determined age range. Section 619 of IDEA authorizes an additional preschool formula grant for states that are eligible for grants under Section 611 of Part B if the state makes available free appropriate public education (FAPE) to all children with disabilities ages three through five in the state.



Source: U.S. Department of Education, EDFacts Data Warehouse (EDW): "IDEA Part B Child Count and Educational Environments Collection," 2018-19. http://go.usa.gov/xdp4T. All data for Wisconsin were suppressed due to data quality concerns.

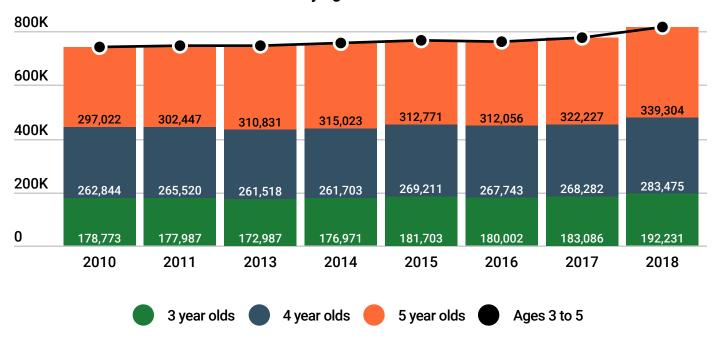
U.S. Bureau of the Census. "2018 State Population Estimates by Age, Sex, Race, and Hispanic Origin". Data accessed July 2019 from http://www.census.gov/popest

Number and Percent of Students with Disabilities, Ages 3 through 5, by Gender, Served Under IDEA, Part B, in the US, Outlying Areas, and Freely Associated States: SY 2018-19



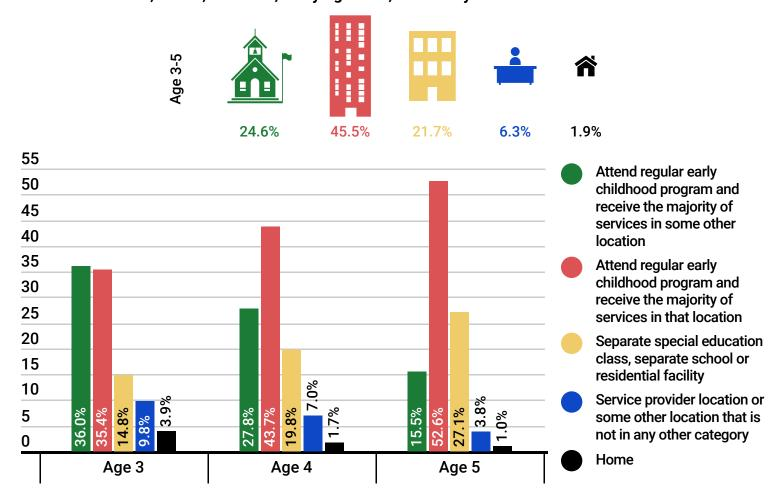
Source: U.S. Department of Education, EDFacts Data Warehouse (EDW): "IDEA Part B Child Count and Educational Environments Collection," 2018-19. http://go.usa.gov/xdp4T.

Number of Children with Disabilities, Ages 3 through 5, Served Under IDEA, Part B, in the US and Outlying Areas: 2010-18




Source: U.S. Department of Education, EDFacts Data Warehouse (EDW): "IDEA Part B Child Count and Educational Environments Collection," 2018-19. http://go.usa.gov/xdp4T. Discrete counts of students by age were not released in 2012.

Percent of Students with Disabilities, Ages 3 through 5, by Educational Environment, Served Under IDEA, Part B, in the US, Outlying Areas, and Freely Associated States: SY 2018-19



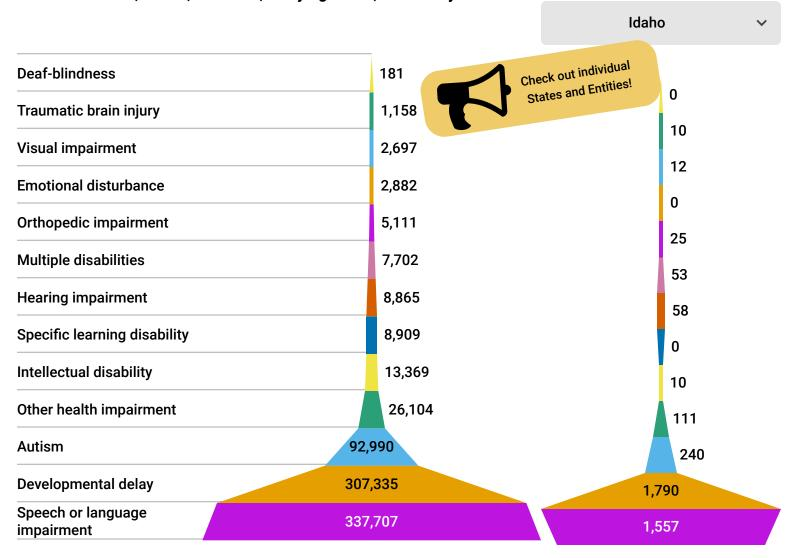
Source: U.S. Department of Education, EDFacts Data Warehouse (EDW): "IDEA Part B Child Count and Educational Environments Collection," 2018-19. http://go.usa.gov/xdp4T.

Number of Students with Disabilities, Ages 3 through 5, by English Language Proficiency, Served Under IDEA, Part B, in the US, Outlying Areas, and Freely Associated States: SY 2018-19

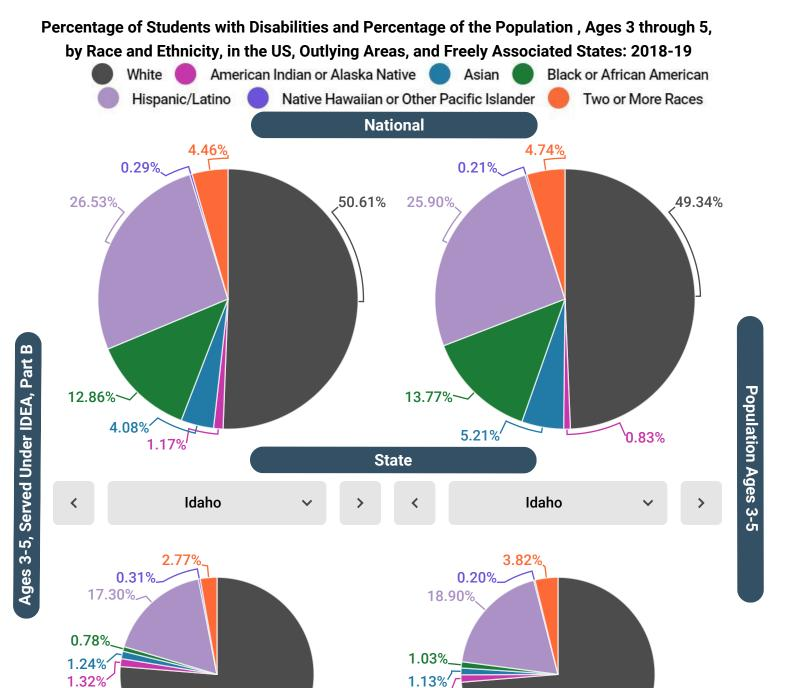


Source: U.S. Department of Education, EDFacts Data Warehouse (EDW): "IDEA Part B Child Count and Educational Environments Collection," 2018-19. http://go.usa.gov/xdp4T. All data for Wisconsin were suppressed due to data quality concerns.

Number of Students with Disabilities, Ages 3 through 5, by Disability Category, Served Under IDEA, Part B, in the US, Outlying Areas, and Freely Associated States: SY 2018-19



Source: U.S. Department of Education, EDFacts Data Warehouse (EDW): "IDEA Part B Child Count and Educational Environments Collection," 2018-19. http://go.usa.gov/xdp4T. All data for Wisconsin were suppressed due to data quality concerns.



Source: U.S. Department of Education, EDFacts Data Warehouse (EDW): "IDEA Part B Child Count and Educational Environments Collection," 2018-19. http://go.usa.gov/xdp4T. U.S. Department of Commerce, U.S. Census Bureau. Intercensal Estimates of the Resident Population by Single Year of Age and Sex for States and the United States: April 1, 2010 to July 1, 2018, 2009–18. The State pie chart for population ages 3-5 does not include the Bureau of Indian Education (BIE); Puerto Rico (PR); the outlying areas of American Samoa, Guam, the Northern Mariana Islands, and the Virgin Islands; and the three freely associated states of the Federated States of Micronesia, the Republic of Palau, and the Republic of the Marshall Islands.

76.28%

1.21%

October 2020



https://www2.ed.gov/about/offices/list/osers/index.html
https://sites.ed.gov/idea/ https://osepideasthatwork.org/
https://www2.ed.gov/programs/osepidea/618-data/state-level-data-files/index.html



73.71%