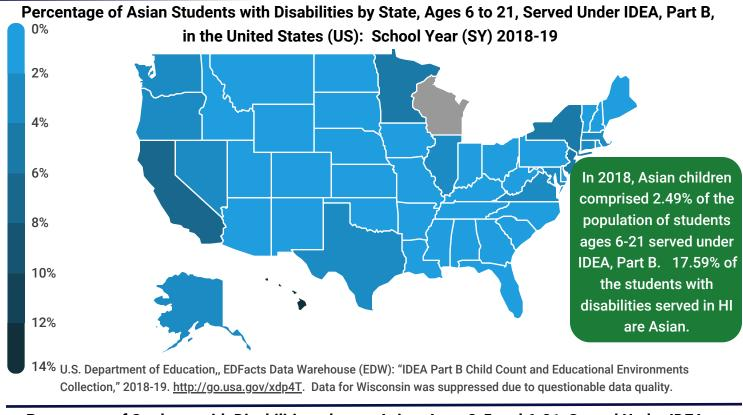
## **OSEP Fast Facts: Asian Children with Disabilities**

For the purposes of this fact sheet, an Asian<sup>1</sup> student with disabilities is a child or youth having origins in any of the original peoples of the Far East, Southeast Asia, or the Indian subcontinent. This includes, for example, Cambodia, China, India, Japan, Korea, Malaysia, Pakistan, the Philippine Islands, Thailand, and Vietnam. (Does not include persons of Hispanic/Latino ethnicity) and is eligible for special education and related services under the Individuals with Disabilities Education Act (IDEA), Part B.



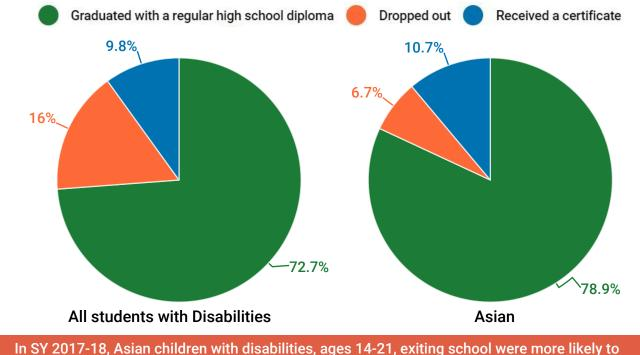
Percentage of Students with Disabilities who are Asian, Ages 3-5 and 6-21, Served Under IDEA, Part B in the US, Outlying Areas, and Freely Associated States: SY 2018-19



U.S. Department of Education, EDFacts Data Warehouse (EDW): "IDEA Part B Child Count and Educational Environments Collection," 2018-19. <u>http://go.usa.gov/xdp4T</u>.

Percentage of Asian Students with Disabilities, Ages 6 to 21, Served Under IDEA, Part B in the US, Outlying Areas, and Freely Associated States: Between SY 2009-10 and 2018-19 2.4 1.8 1.2 0.6 0 2.11% 2.16% 2.20% 2.25% 2.28% 2.32% 2.36% 2.44% 2.49% 2010 2011 2012 2013 2014 2015 2016 2017 2018

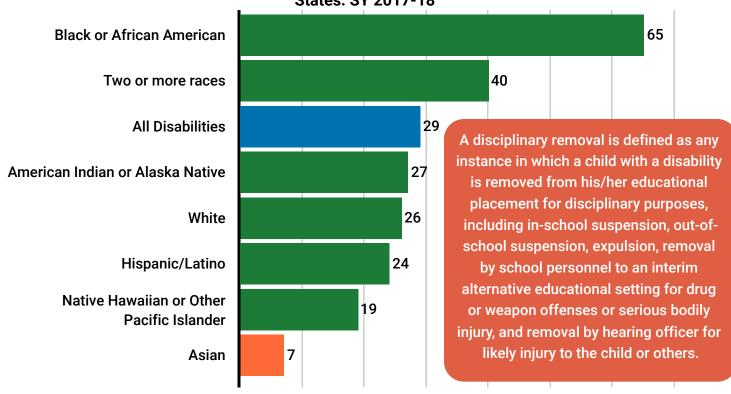
U.S. Department of Education, EDFacts Data Warehouse (EDW): "IDEA Part B Child Count Collection" 2008-09 to 2009-10, "IDEA Part B Child Count and Educational Environments Collection" 2010-11 to 2018-19. <u>https://go.usa.gov/xdp4k</u>. Data from 2008 - 2011 includes US and Outlying areas data from 2012 - 2018 includes the US, Outlying Areas, and Freely Associated States. Percentage of Students with Disabilities Exiting School, Ages 14 to 21, By Basis of Exit, Served Under IDEA, Part B, in the US, Outlying Areas, and Freely Associated States: SY 2017-18



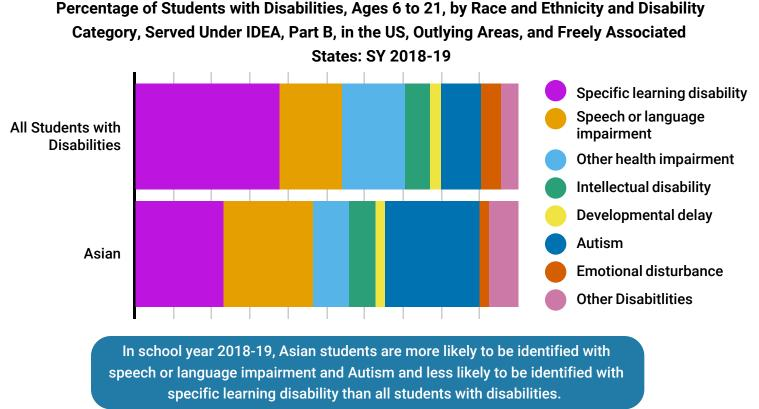
graduate and less likely to drop out than all students with disabilities.

U.S. Department of Education, EDFacts Data Warehouse (EDW): "IDEA Part B Exiting Collection," 2017–18. Data extracted from: <u>http://go.usa.gov/xdp4e</u>. Percentages do not equal 100% due to not including the counts of children who died, or reached maximum age.

### Total Disciplinary Removals Per 100 Children or Students with Disabilities, Ages 3 to 21, By Race/Ethnicity, Served Under IDEA, Part B, in the US, Outlying Areas, and Freely Associated States: SY 2017-18



U.S. Department of Education, EDFacts Data Warehouse (EDW): "IDEA Part B Discipline Collection," 2017-18. Data extracted from: <u>https://go.usa.gov/xG9u3</u>. Data for Maine, Minnesota, Montana, Vermont, Wyoming, and Wisconsin were excluded, and data for the Virgin Islands and Vermont were not available. U.S. Department of Education, EDFacts Data Warehouse (EDW): "IDEA Part B Child Count and Educational Environments Collection," 2017-18. http://go.usa.gov/xdb6v



IDEA Part B Child Count and Educational Environments for School Year 2017-2018, OSEP Data Documentation. https://go.usa.gov/xd8WE

# Percentage of Students with Disabilities, Ages 6 to 21, By Educational Environment, Served Under IDEA, Part B, in the US, Outlying Areas, and Freely Associated States: SY 2018-19

60%		In SY 2018-19, As	sian					
50%	be served inside a regular							
40%								
30%	30% the day than all students with disabilities.					-		
20%				_				
10%								
0	13%	21%	18%	16%	64%	57%		
	Inside regular class less than 40% of the day			Inside regular class 40% through 79% of the day		Inside regular class 80% or more of the day		

#### All Students with Disabilities

Asian

U.S. Department of Education, EDFacts Data Warehouse (EDW): "IDEA Part B Child Count and Educational Environments Collection," 2018-19. <u>http://go.usa.gov/xdp4T</u>. Percentages do not equal 100% due to not including the counts of children who receive services in a separate school, residential facility, homebound/hospital, or correctional facility.

### December 2020



 https://www2.ed.gov/about/offices/list/osers/index.html

 https://sites.ed.gov/idea/
 https://osepideasthatwork.org/

 https://www2.ed.gov/programs/osepidea/618-data/state-level-data-files/index.html

Y

Last Updated 12/17/2020. An interactive and accessible version of this Fast Fact is available at: https://sites.ed.gov/idea/osep-fast-facts/