# OSEP Fast Facts: Release of the 2018-19/2019 IDEA Section 618 Data

Section 618 of the Individuals with Disabilities Education Act (IDEA) requires that each state submit data about the infants and toddlers, birth through age 2, who receive early intervention services under Part C of IDEA and children with disabilities, ages 3 through 21, who receive special education and related services under Part B of IDEA.

### **New Data Files!**

OSEP recently released 10 new 2018-19/ 2019 data files on the <u>IDEA Section 618 Data Products website</u>. States, districts, administrators, organizations and researchers may find these data particularly useful when examining changes over time to the number of children with disabilities receiving early intervention, special education, and related services under Part C and Part B of IDEA (e.g., changes in number of children identified with autism over a ten year period).

### This release includes:

- SY 2018-19 Part B Assessment
- SY 2019-20 Part B Child Count and Educational Environments
- SY 2018-19 Part B Discipline
- SY 2018-19 Part B Dispute Resolution
- SY 2018-19 Part B Exiting
- FFY 2018/ SY 2018-19 LEA MOE Reduction and CEIS
- SY 2018-19 Part B Personnel
- 2019-20 Part C Child Count and Settings
- 2018-19 Part C Dispute Resolution
- 2018-19 Part C Exiting

# OSEP has publicly available data going back as far as 2005!

### **Data Documentation**

OSEP has released documentation associated with these data files, including:

- <u>Data Documentation Files</u> which will provide information about the data elements and format of the data files;
   and
- Data notes associated with the IDEA Section 618 data files.

### Static Tables

OSEP has released <u>static tables</u> associated with these data files. These static tables provide commonly used data and percentages associated with the IDEA Section 618 data.

### **Publications**

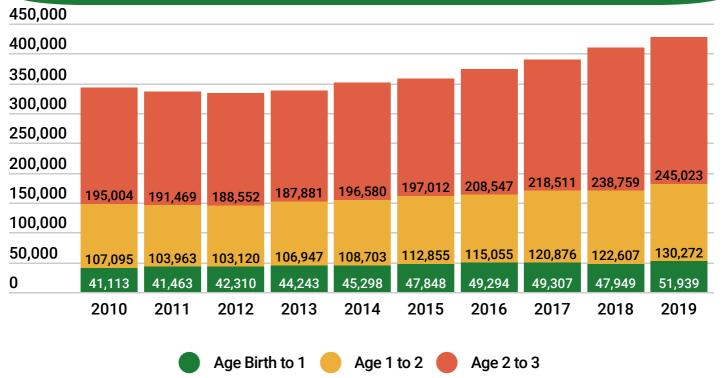
IDEA Section 618 data are displayed and published in a number of other user-friendly forms in the following locations:

- The Annual Report to Congress
- OSEP Fast Facts

### **Part C Child Count**

Number of Infants and Toddlers with Disabilities, Ages 0 Through 2, Served Under IDEA, Part C, in the US and Outlying Areas: 2010-19

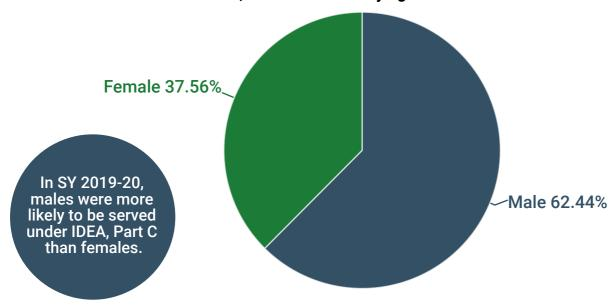
The percentage of population of infants and toddlers receiving early intervention services under IDEA,
Part C, birth through 2 years, increased from 2.95% in 2014-15 to 3.7% in 2019-20.
Visit the <u>static tables</u> associated with these data files for more information.



Source: U.S. Department of Education, EDFacts Data Warehouse (EDW): "IDEA Part C Child Count Collection" and IDEA Part C Child Count and Settings Collection," 2010-19. <a href="https://go.usa.gov/xd6jw">https://go.usa.gov/xd6jw</a>.

### **Part C Child Count**

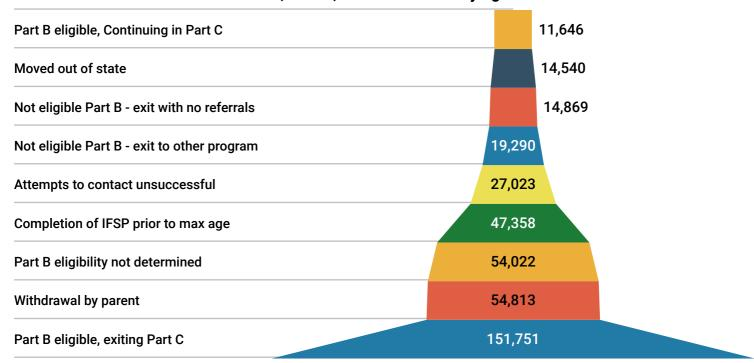
Percent of Infants and Toddlers with Disabilities, Ages 0 Through 2, by Gender, Served Under IDEA,
Part C, in the US and Outlying Areas: 2019-20



Source: U.S. Department of Education, EDFacts Data Warehouse (EDW): "IDEA Part C Child Count and Settings," 2019-20. <a href="https://go.usa.gov/xd6j9">https://go.usa.gov/xd6j9</a>

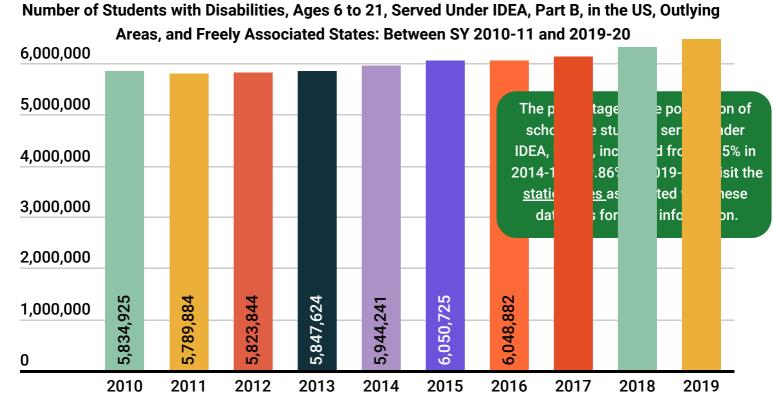
Part C Exiting

Number of Infants and Toddlers with Disabilities Exiting Part C, Ages 0 Through 2, By Basis of Exit, Served Under IDEA, Part C, in the US and Outlying Areas: 2018-19



Source: U.S. Department of Education, EDFacts Data Warehouse (EDW): "IDEA Part C Exiting Collection," 2018–19. https://www2.ed.gov/programs/osepidea/618-data/state-level-data-files/part-c-data/exiting/cexiting/2018-19.csv . Counts do not include the counts of children who died.

# Part B Child Count

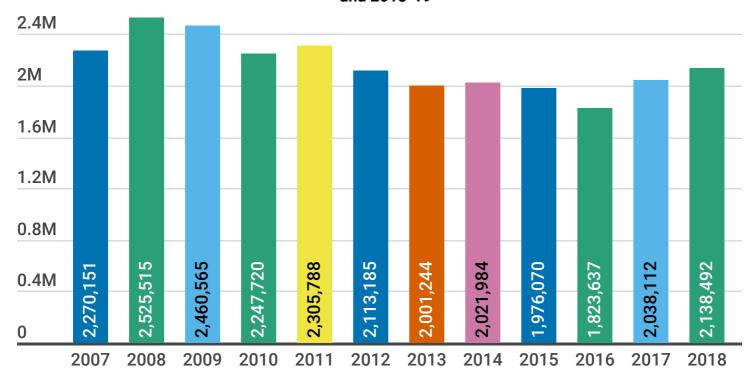


Source: U.S. Department of Education, EDFacts Data Warehouse (EDW): "IDEA Part B Child Count and Educational Environments Collection," 2010-19. <a href="https://go.usa.gov/xdp4k">https://go.usa.gov/xdp4k</a>.

Data from 2010 - 2011 includes US and Outlying areas data from 2012 - 2019 includes the US, Outlying Areas, and Freely Associated States.

### Part B Discipline

Total Disciplinary Removals of Children and Students with Disabilities, Ages 6 to 21, Served Under IDEA, Part B, in the US, Outlying Areas, and Freely Associated States: Between SY 2007-08 and 2018-19



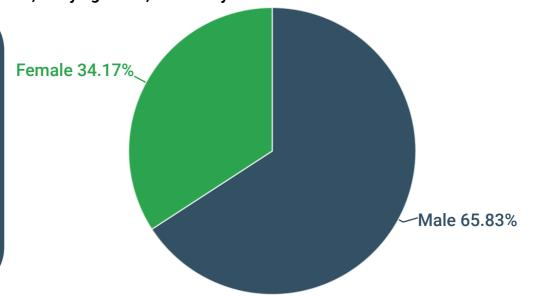
Source: U.S. Department of Education, EDFacts Data Warehouse (EDW): "IDEA Part B Discipline Collection," 2007-2018. <a href="https://www2.ed.gov/programs/osepidea/618-data/state-level-data-files/index.html#bd">https://www2.ed.gov/programs/osepidea/618-data/state-level-data-files/index.html#bd</a>. Children and students reported in these categories may be subject to multiple suspension/expulsions.

A disciplinary removal is defined as any instance in which a child with a disability is removed from his/her educational placement for disciplinary purposes, including in-school suspension, out-of-school suspension, expulsion, removal by school personnel to an interim alternative educational setting for drug or weapon offenses or serious bodily injury, and removal by hearing officer for likely injury to the child or others.

### **Part B Child Count**

Percentage of Students with Disabilities, Ages 5 in Kindergarten to 21, by Gender, Served Under IDEA, Part B, in the US, Outlying Areas, and Freely Associated States: SY 2019-20





Source: U.S. Department of Education, EDFacts Data Warehouse (EDW): "IDEA Part B Child Count and Educational Environments Collection," 2019-20. <a href="https://www2.ed.gov/programs/osepidea/618-data/state-level-data-files/part-b-data/child-count-and-educational-environments/bchildcountandedenvironments2019-20.csv">https://www2.ed.gov/programs/osepidea/618-data/state-level-data-files/part-b-data/child-count-and-educational-environments/bchildcountandedenvironments2019-20.csv</a>

### Part B Child Count

Number of English Learners with Disabilities, Ages 5 in Kindergarten to 21, Served Under IDEA, Part B, in the US, Outlying Areas, and Freely Associated States: Between SY 2010-11 and 2019-20

507K 484,439 501,914 527,970 543,916 574,751 612,553 634,925 680,601 714,400 740,383

253K

0

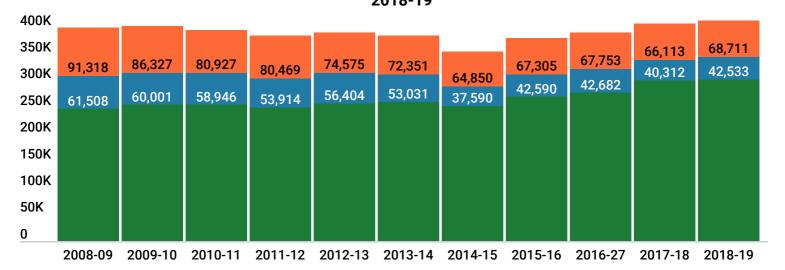
2010 2011 2012 2013 2014 2015 2016 2017 2018 2019

Source: U.S. Department of Education, EDFacts Data Warehouse (EDW): "IDEA Part B Child Count and Educational Environments Collection." 2010-19. https://go.usa.gov/xdp4k. See fact box above regarding the inclusion of 5 year olds.

Data from 2010 - 2011 includes US and Outlying areas data from 2012 - 2019 includes the US, Outlying Areas, and Freely Associated States.

### Part B Exit

Number of Students with Disabilities Exiting School, Ages 14 to 21, By Basis of Exit, Served Under IDEA, Part B, in the US, Outlying Areas, and Freely Associated States: Between SY 2008-09 and 450K 2018-19



Graduated with regular high school diploma Received a certificate Dropped out

Source: U.S. Department of Education, EDFacts Data Warehouse (EDW): "IDEA Part B Exiting Collection," 2008-19. https://www2.ed.gov/programs/osepidea/618-data/state-level-data-files/index.html#be.

## **April 2021**



https://www2.ed.gov/about/offices/list/osers/index.html https://sites.ed.gov/idea/ https://osepideasthatwork.org/ https://www2.ed.gov/programs/osepidea/618-data/state-level-data-files/index.html

