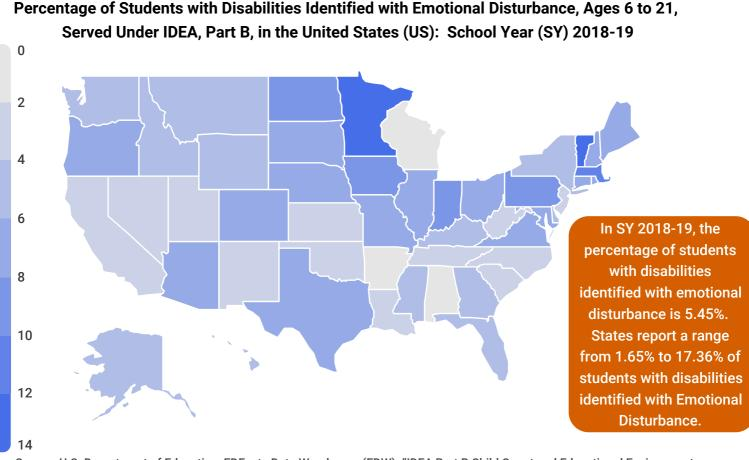
OSEP Fast Facts: Children Identified with Emotional Disturbance

SE

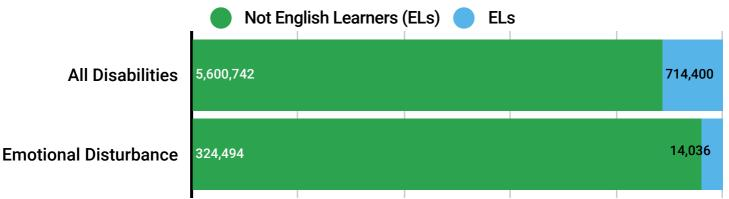
A child or youth, who was evaluated in accordance with the Individuals with Disabilities Education Act (IDEA) §§300.304 through 300.311 as having an emotional disturbance, is eligible for special education and related services under the IDEA, Part B, and who, by reason thereof, needs special education and related services.



Source: U.S. Department of Education, EDFacts Data Warehouse (EDW): "IDEA Part B Child Count and Educational Environments Collection," 2018-19. <u>https://go.usa.gov/xdp4T</u>

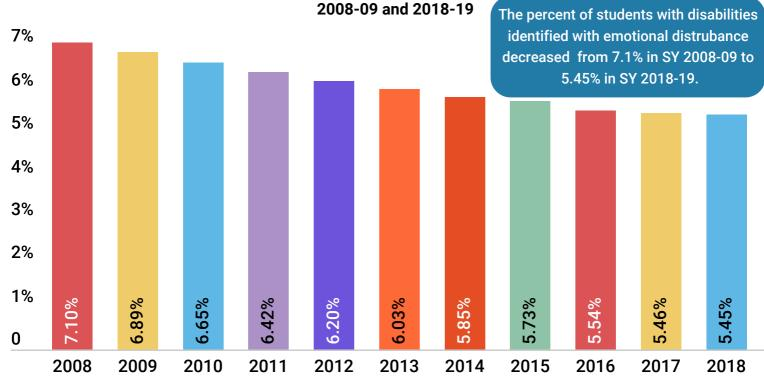
Data for Wisconsin was suppressed due to questionable data quality. Iowa does not use the specific disability categories when classifying a student as eligible for special education.

Number of Students with Disabilities, Ages 6 to 21, by English Language Proficiency, Served Under IDEA, Part B, in the US, Outlying Areas, and Freely Associated States: SY 2018-19



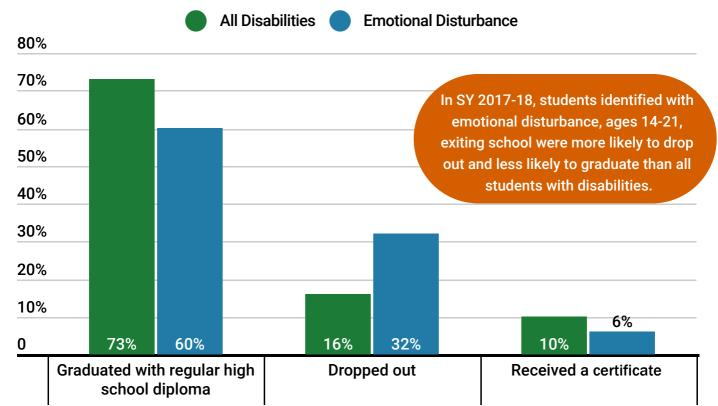
Source: U.S. Department of Education, EDFacts Data Warehouse (EDW): "IDEA Part B Child Count and Educational Environments Collection," 2018-19. <u>https://go.usa.gov/xdp4T</u>





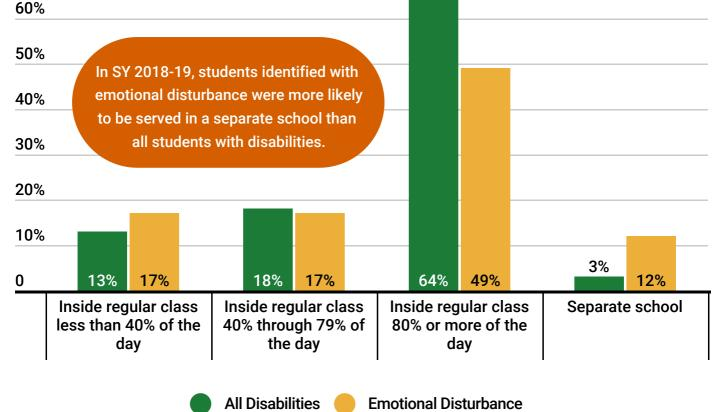
Source: U.S. Department of Education, EDFacts Data Warehouse (EDW): "IDEA Part B Child Count Collection" 2008-09 to 2009-10, "IDEA Part B Child Count and Educational Environments Collection" 2010-11 to 2018-19. <u>https://go.usa.gov/xdp4k</u>. Data from 2008 - 2011 includes US and Outlying areas data from 2012 - 2018 includes the US, Outlying Areas, and Freely Associated States.

Percentage of Students with Disabilities Exiting School, Ages 14 to 21, By Basis of Exit, Served Under IDEA, Part B, in the US, Outlying Areas, and Freely Associated States: SY 2017-18

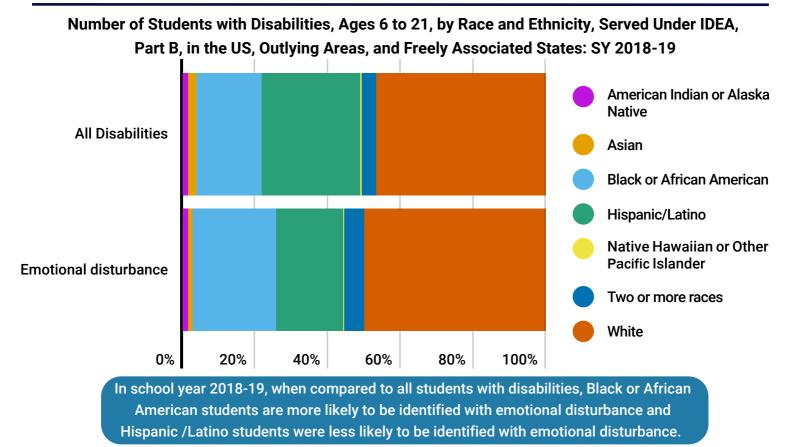


Source: U.S. Department of Education, EDFacts Data Warehouse (EDW): "IDEA Part B Exiting Collection," 2017–18. Data extracted from: <u>https://go.usa.gov/xdp4e</u>. Percentages do not equal 100% due to not including the counts of children who died, graduated with an alternate diploma, or reached maximum age.

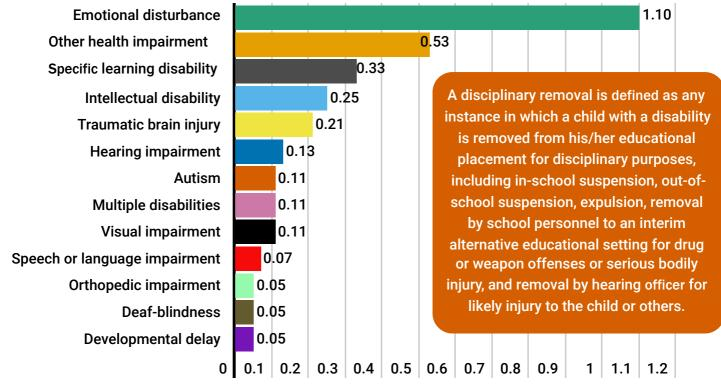
Percentage of Students with Disabilities, Ages 6 to 21, By Educational Environment, Served Under IDEA, Part B, in the US, Outlying Areas, and Freely Associated States: SY 2018-19



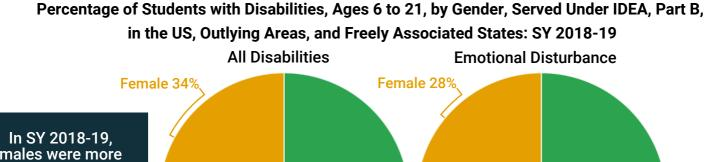
Source: U.S. Department of Education, EDFacts Data Warehouse (EDW): "IDEA Part B Child Count and Educational Environments Collection," 2018-19. <u>https://go.usa.gov/xdp4T</u> Percentages do not equal 100% due to not including the counts of children who receive services in a residential facility, homebound/hospital, correctional facility, or are parentally placed in private schools.



Source: U.S. Department of Education, EDFacts Data Warehouse (EDW): "IDEA Part B Child Count and Educational Environments Collection," 2018-19. <u>https://go.usa.gov/xdp4T</u> Total Disciplinary Removals Per Child or Student with a Disability, Ages 3 to 21, by Disability Type, Served Under IDEA, Part B, in the US, Outlying Areas, and Freely Associated States: SY 2017-18



Source: U.S. Department of Education, EDFacts Data Warehouse (EDW): "IDEA Part B Discipline Collection," 2017-18. Data extracted from: http://go.usa.gov/xdPeY. Children and students reported in these categories may be subject to multiple disciplinary removals.
 U.S. Department of Education, EDFacts Data Warehouse (EDW): "IDEA Part B Child Count and Educational Environments Collection," 2017-17. http://go.usa.gov/xdPeY.



males were more likely to be identified with emotional distrubance than females when compared to all students with disabilities.

bere more identified hotional nee than s when ed to all ts with ilities. Male 66% Male 72%

Source: U.S. Department of Education, EDFacts Data Warehouse (EDW): "IDEA Part B Child Count and Educational Environments Collection," 2018-19. <u>https://go.usa.gov/xdp4T</u>

May 2020



 https://www2.ed.gov/about/offices/list/osers/index.html

 https://sites.ed.gov/idea/
 https://osepideasthatwork.org/

 https://www2.ed.gov/programs/osepidea/618-data/state-level-data-files/index.html

Last Updated 5/1/2020. An interactive and accessible version of this Fast Fact is available at: <u>https://sites.ed.gov/idea/osep-fast-facts-children-IDed-Emotional-Disturbance-20</u>